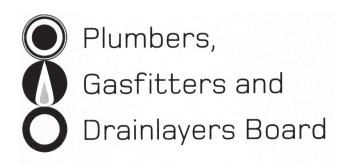
Affix label with Candidate Code Number here. If no label, enter candidate Number if known

No. 9196



REGISTRATION EXAMINATION, NOVEMBER 2021 CERTIFYING GASFITTER

QUESTION AND ANSWER BOOKLET

Time allowed THREE hours

INSTRUCTIONS

Check that the Candidate Code Number on your admission slip is the same as the number on the label at the top of this page.

Do not start writing until you are told to do so by the Supervisor.

Total marks for this examination: 100.

This exam booklet consists of 2 sections

Section A – Questions 1 to 12

Section B - Questions 1 to 10

The pass mark for this examination is 60 marks.

Write your answers and draw your sketches in this booklet. If you need more paper, use pages 28-31 at the back of this booklet. Clearly write the question number(s) if any of these pages are used.

All working in calculations must be shown.

Candidates are permitted to use the following in this examination:

Drawing instruments, approved calculators, document(s) provided.

Publications, Acts, Regulations, Codes of Practice, or Standards other than the ones provided are NOT permitted in the examination room.

Check that this booklet has all of 32 pages in the correct order.

YOU MUST HAND THIS BOOKLET TO THE SUPERVISOR AT THE END OF THE EXAMINATION

USEFUL FORMULAE

Circumference of circle = $2 \times \pi \times R$ or Circumference of circle = $\pi \times D$

Area of circle = $\pi \times R^2$ or Area of circle = 0.7854 × D²

Volume of cylinder = $\pi \times R^2 \times H$ or Volume of cylinder = 0.7854 × D² × H

Heating time (seconds) = $\frac{\text{mass of water (kg)} \times 4.2 \times \text{temp diff (°C)} \times 100}{\text{heat energy input per hour (kJ)} \times \text{efficiency (%)}}$

Correction factor = <u>atmospheric pressure + supply pressure</u> atmospheric pressure

Gas rate (m³/h) = $\frac{\text{volume (m^3)} \times 3600}{\text{time (seconds)}}$

SECTION A

	the term direct presence supervis he Plumbers, Gasfitters and Drain	sion as it relates to supervision of a gasfitter nlayers Board supervision policy.
		(2 marks)
direct p		two authorisation types that have a mandatory inimum length of time after obtaining the toe directly supervised.
	Authorisation type	Minimum length of time of direct supervision
		(4 marks)
	the TWO categories of license ho ce of the supervisees with the au	olders who are permitted to carry out direct thorisation types in (b).
1 _		
. –		
2 _		
		(2 marks)

(a)	Two 6 kW gas cookers are to be installed in a boat which is designed for the occupancy of eight people.
	Using AS/NZS 5601 Part 2, calculate the minimum free area of the ventilation required for the area.
	(4 marks)
(b)	Give FOUR requirements according to AS/NZS 5601 Part 2 that must be met where LPG cylinders are located within an external combined storage compartment/locker.
	1
	2
	3
	4
	(4 marks)
	Total 8 marks

(a)	List	SIX items of information that a GSC (Gas Safety Certificate) must contain.
	1	
	2	
	3	
	4	
	5	
	6	
		(6 marks)
(b)	_	s space heater has been permanently removed from a house, and the gasfitting work been completed.
		er than completing a GSC, list TWO actions that must be completed after the work has a finished.
	1	
	2	
		(2 marks)
(c)	Give	the full name of a CoV relating to gasfitting, and state when it is to be issued.
	Nam	ne:
	Whe	en issued:
		(2 marks)

QUESTION 3 (cont'd)

(d) The following situations relate to installations supplied by single 9 kg LPG cylinders. Give the risk category for each situation.

Situation	Risk category
Servicing a gas fridge in a motorhome	
Relocating the ventilation openings in a caravan	
Replacing a gas hob with another one of the same model in a caravan	
Adding a gas hob to an existing installation in a house	
Replacing a gas valve on a gas hob in a house	
Installing a gas hob in a new motorhome	

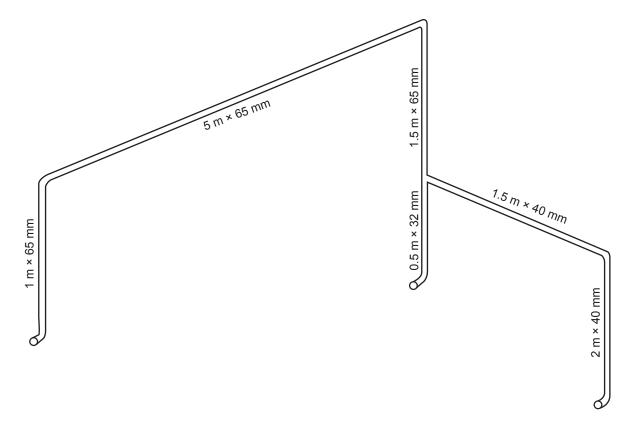
(3 marks)
Total 13 marks	

(a)		the meanin	g of the following in relation to the New Zealand Building Code, and give an
	(i)	Acceptable	solution
		Meaning:	
		Example:	
			(2 marks)
	(ii)	Alternative	solution
		Meaning:	
		Example:	
			(2 marks)
	(iii)	Verification	method
		Meaning:	
		Example:	
			(2 marks)

QUESTION 4 (cont'd)

(b)	(i) Give the meaning of the term Codes of Practice.			
		(1 mark)		
	(ii) List TWO gasfitting related Codes of Practice.			
		(2 marks)		
		Total 9 marks		

(a) The diagram below shows a schematic of existing gas pipework (NZS 3501 copper) in a building.



Find, in litres, the total volume of the pipework.			
_			

(4 marks)

(ii) State the maximum acceptable pressure drop permitted according to AS/NZS 5601 Part 1 when a leakage test of the installation is being undertaken.

(1 mark)

QUESTION 5 (cont'd)

(b)	A gas installation has a pipework volume of 90 litres.	
	State the minimum test time required for a leakage test using a digital manom this installation in accordance with AS/NZS 5601 Part 1.	eter for
		(2 marks)
(c)	Additional measures are required when purging a large volume installation.	
	Describe these measures, and state why they are required.	
		(3 marks)
	Total 10	marks

The diagram on the page opposite shows the pipework and appliances for a gas installation in a dwelling.

Installation details are as follows:

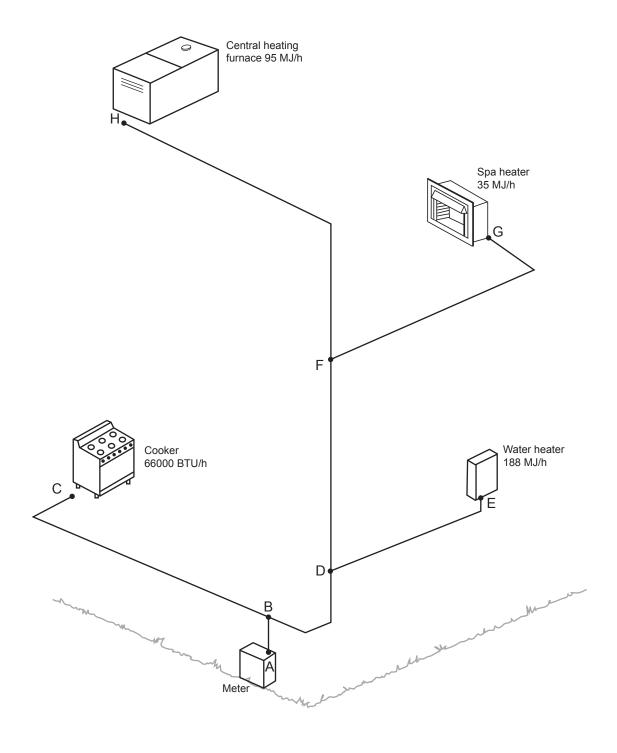
- Natural gas
- Copper pipe (NZS 3501)
- The installation supply pressure is 3 kPa.

Using the Pipe Sizing Tables (not the graphs) from AS/NZS 5601 Part 1, complete the table below.

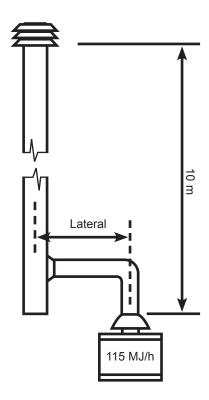
Pipe Section	Length (m)	Main run (m)	Gas flow (MJ/h)	Nominal size (mm)
A - B	1.5			
B – C	6			
B – D	2.5			
D – E	3			
D – F	2.4			
F – G	3.5			
F-H	3.2			

Total 11 marks	
----------------	--

QUESTION 6 (cont'd)



A flue for a gas fired space heater with a 100 mm draught diverter is to be installed as shown in the following diagram.



Using the information from the diagram, complete the following tables by giving the minimum size of the flue for each lateral length according to AS/NZS 5601 Part 1.

(a) Flue located in a high heat loss environment.

	Lateral length 0.6 m	Lateral length 1.5 m
Minimum flue diameter		

(b) Flue located in a low heat loss environment.

	Lateral length 1.5 m	Lateral length 0.6 m
Minimum flue diameter		

Total 4 marks	

A ga	A gas burner consumes 17.25 m³/h of natural gas.			
The	installation operating pressure is 15 kPa.			
(a)	Calculate the corrected volume of gas consumed in MJ/h.			
(b)	(4 marks) The burner is 85% efficient. Give the output of the burner in MJ/h.			
(c)	Calculate how much oxygen will be consumed by the burner every hour.			
	(2 marks) Total 7 marks			

a)	Give TWO permitted options for substituting components on a proprietary gas pipework system.
	1
	2
	(2 marks)
b)	When a proprietary gas pipework system is being installed, state how the product used is to be made identifiable for future alterations/additions.
	(2 marks)
	Total 4 marks

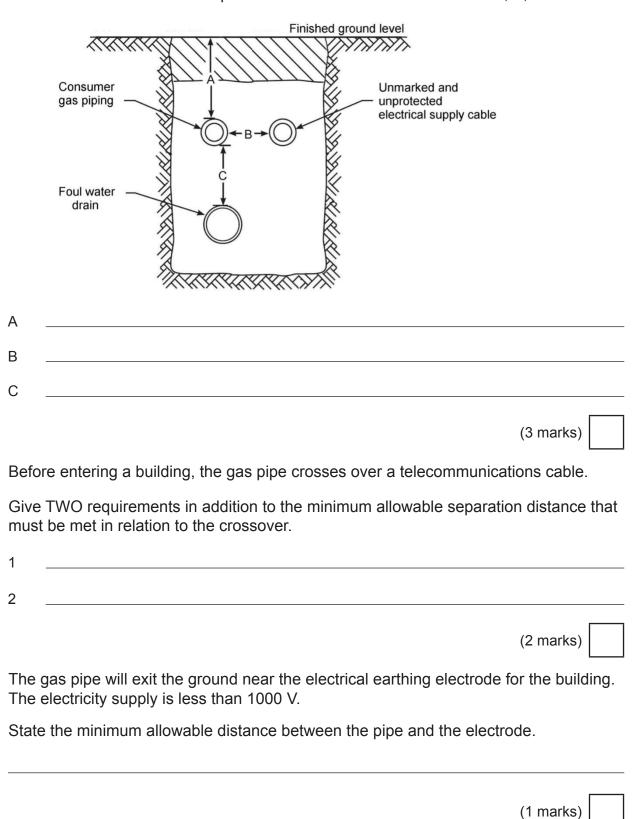
(b)

(i)

(ii)

The diagram below shows a 25 mm diameter consumer gas pipe laid in a trench under a driveway on private property. The trench also contains an unmarked and unprotected electrical supply cable and a foul water drain.

(a) Give the minimum measurement required for each of the distances marked A, B, and C.



Total 6 marks

a)	Give	SIX construction related products that could contain asbestos.
	1	
	2	
	3	
	4	
	5	
	6	
		(3 marks)
b)		uding asbestos, name TWO other work-related hazards common to gasfitting that can ly damage a gasfitters health.
	1	
	2	
		(2 marks)
		Total 5 marks

The operation of a range-hood is causing products of combustion to spill from an open-flued gas appliance.
Describe how a spillage test should be conducted and how the size of the required ventilation would be determined.
Total 5 marks

SECTION B

Answer the following multiple-choice questions by writing your answer (A, B, C, D or E) in the box provided after each one of the questions.

Each correct answer in this section of the examination is worth 1 mark.

Should your choice of answer be unclear no mark will be awarded.

1.	According to AS/NZS 5601 Part 1, what is the minimum spacing of supporting devices for a 25 mm diameter copper gas pipe which is installed vertically in a building?		
	Α	1 m.	
	В	1.5 m.	
	С	2 m.	
	D	2.5 m.	
	Е	3 m.	
]	
2.		at is the maximum amount of non-friable asbestos permitted to be removed before ence is required?	
	Α	1 m ² .	
	В	5 m ² .	
	С	10 m ² .	
	D	15 m².	
	Е	20 m ² .	
3.		MJ storage water heater with a natural draught flue is to be installed in a cupboard.	
		cupboard will be mechanically ventilated using.	
		ording to AS/NZS 5601 Part 1, what is the minimum rate at which the fan will need to ply air at low level?	
	Α	5 litres/second.	
	В	15 litres/second.	
	С	30 litres/second.	
	D	60 litres/second.	
	Е	100 litres/second.	
]	
		J	

4.		en consumer gas pipework is to be embedded in a concrete wall, what pressure must be exceeded?
	Α	3 kPa.
	В	7 kPa.
	С	10 kPa.
	D	14 kPa.
	Е	30 kPa.
5.		cording to AS/NZS 5601 Part 1, what is the largest volume of gas pipework a nometer (water gauge) can be used to test?
	Α	0.3 m ³ .
	В	0.6 m ³ .
	С	3.0 m³.
	D	10 m ³ .
	Ε	30 m³.
6.		cording to AS/NZS 5601 Part 1, above what incoming operating pressure is over-pressure tection required on a natural gas installation?
	A	7 kPa.
	В	10 kPa.
	С	14 kPa.
	D	15 kPa.
	Ε	30 kPa.
7.		ording to New Zealand Building Code acceptable solution E2/AS1 External Moisture, n must a soaker flashing be installed?
	Α	When the rainwater is going to be used as a potable water supply.
	В	When the roof is in a high wind zone.
	С	When the roof is constructed from tiles (concrete or slate).
	D	When the average rainfall intensity for the area exceeds 42 mm/hr.
	Е	When the size of a profiled metal roof penetration is greater than 85 mm diameter.
	1	

Ο.		y but which is NOT thermostatically controlled?
	Α	0.02 MJ/h/m³.
	В	0.2 MJ/h/m³.
	С	0.4 MJ/h/m³.
	D	2.0 MJ/h/m³.
	Ε	4.0 MJ/h/m³.
9.		MJ internal gas storage water heater is to be installed in a room using only entitious ventilation.
	Acco	ording to AS/NZS 5601 Part 1, what is the minimum volume the room can have?
	Α	10 m ³ .
	В	12 m³.
	С	18 m³.
	D	24 m³.
	Е	30 m³.
10.	Whi	ch of the following pressures is equivalent to six inches water gauge?
	Α	0.6 kPa.
	В	1.0 kPa.
	С	1.5 kPa.
	D	2.0 kPa.
	Е	2.4 kPa.
		Total 10 marks

This page is available for additional working or answers		
Question number		

This page is available for additional working or answers		
Question number		

This page is available for additional working or answers		
Question number		

This page is available for additional working or answers		
Question number		

For Examiner's use only

Question number	Marks	Marks
1		
2		
3		
4		
5		
6		
7		
8		
9		
10		
11		
12		
Section B		
Total		